## **FAIRFIELD UNIVERSITY • CLASS OF 2020**

# First Destination Report

# **Class of 2020 Post-Graduation Summary**

This report is based on information from graduates and employment resources received within six months of graduation from 72.8% of the 1,015 members of the Class of 2020.

Of those who responded:

98.1%

of the Class of 2020 has secured full-time professional employment, admission to graduate degree programs, or participation in volunteer service programs.

The average salary for the Class of 2020 is

\$60,139

(excluding bonuses)

The percentage of graduates obtaining employment through Fairfield University resources and campus recruiting is

**39.1%** 

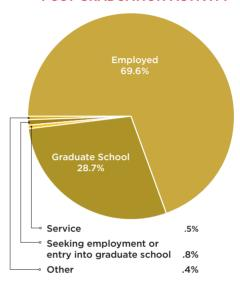
Healthcare/Nursing was the highest area of placement at

26.6%

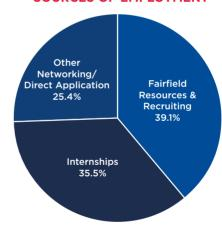
**28.7%** 

of the Class gained admission into graduate school, with the greatest number entering programs in business, education, arts & sciences, engineering, healthcare, and law.

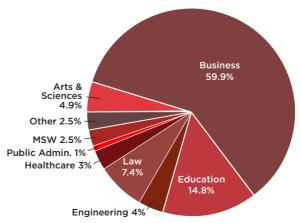
## BREAKDOWN OF POST-GRADUATION ACTIVITY



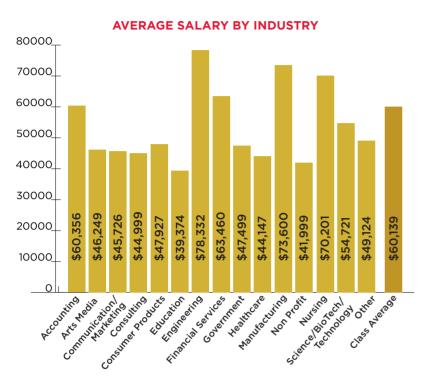
#### SOURCES OF EMPLOYMENT



### **GRADUATES PURSUING ADVANCED DEGREES**

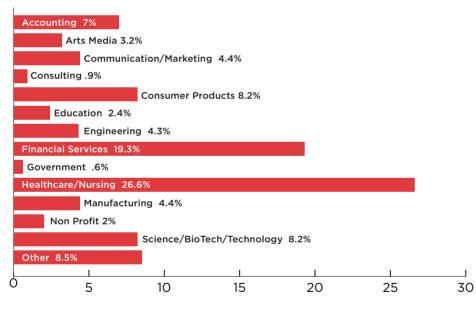


# **Class of 2020 Post-Graduation Summary**



# thert mint

#### **BREAKDOWN OF FULL-TIME EMPLOYMENT**





## Fairfield University Career Center

Aloysius P. Kelley, S.J. Center 1073 North Benson Road Fairfield, CT 06824 203-254-4081 careers@fairfield.edu • fairfield.edu/stags4hire fairfield.edu/careercenter

## Career Center

