Fairfield University | Class of 2023

FIRST DESTINATION REPORT

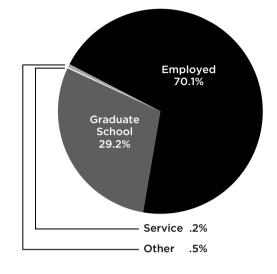
This report is based on information from graduates and employment resources received within six months of graduation from 846 of the 1,066 members of the Class of 2023.

Of those who responded:

99%

of the Class of 2023 has secured full-time professional employment, admission to graduate degree programs, or participation in volunteer service programs.

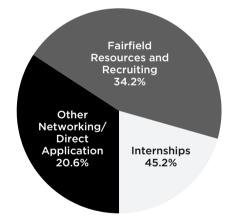
BREAKDOWN OF POST-GRADUATION ACTIVITY



SOURCES OF EMPLOYMENT

The average salary for the Class of 2023 is

\$68,733 (excluding bonuses)

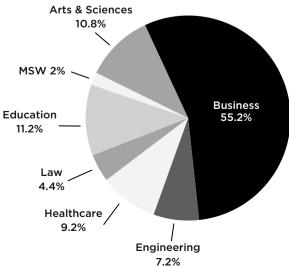


Financial Services was the highest area of placement at

24.6%

29_2% of the Class gained admission into graduate school.

GRADUATES PURSUING ADVANCED DEGREES



FIRST DESTINATION REPORT

AVERAGE SALARY BY INDUSTRY

EMPLOYMENT BY INDUSTRY

Consulting 1.3%

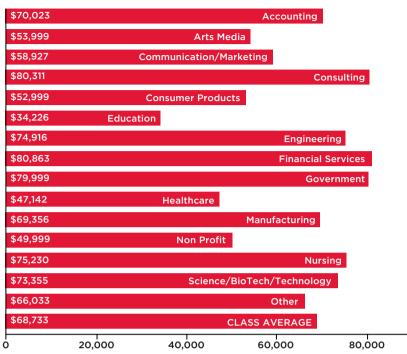
Education 2.8%

Engineering 4.5%

Accounting 5.1%

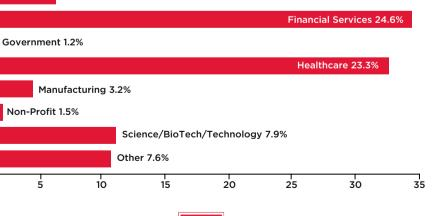
Communications/Marketing 5.1%

Consumer Products 7.3%











Career Center

fairfield.edu/careercenter