Fairfield University | Class of 2022

FIRST DESTINATION REPORT

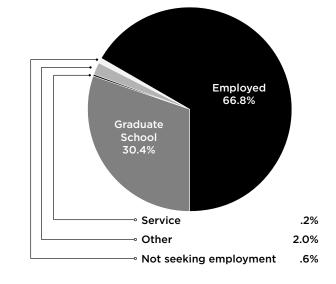
This report is based on information from graduates and employment resources received within six months of graduation from 846 of the 1,066 members of the Class of 2022.

Of those who responded:

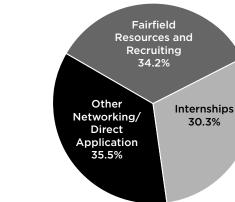
98%

of the Class of 2022 has secured full-time professional employment, admission to graduate degree programs, or participation in volunteer service programs.

BREAKDOWN OF POST-GRADUATION ACTIVITY



SOURCES OF EMPLOYMENT



The average salary for the Class of 2022 is



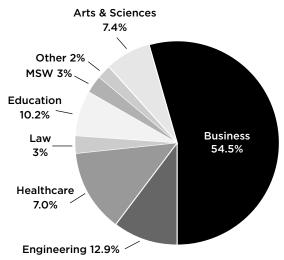
Healthcare/Nursing was the highest area of placement at

31.5%

30.4% of the Class gained admission

into graduate school.

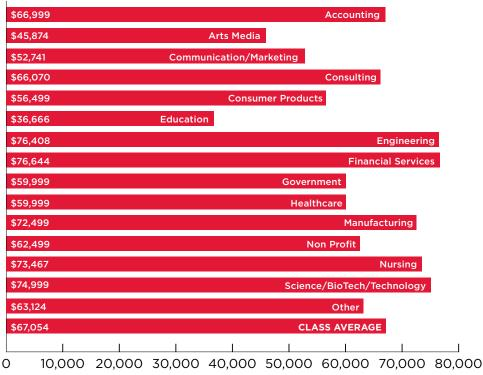
GRADUATES PURSUING ADVANCED DEGREES



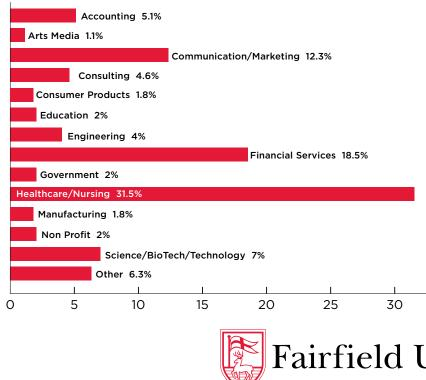
FIRST DESTINATION REPORT



AVERAGE SALARY BY INDUSTRY



EMPLOYMENT BY INDUSTRY







35

Career Center

fairfield.edu/careercenter