Fairfield University | Class of 2024

FIRST DESTINATION REPORT

This report is based on information from graduates and employment resources received within six months of graduation from 878 of the 1,056 members of the Class of 2024.

Of those who responded:

98%

of the Class of 2024 has secured full-time professional employment, admission to graduate degree programs, or participation in volunteer service programs.

The average salary for the Class of 2024 is

\$73,163
(excluding bonuses)

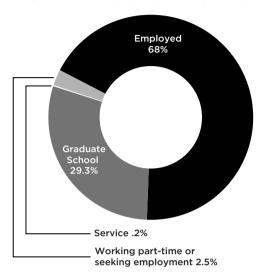
Healthcare Services was the highest area of placement at

29.2%

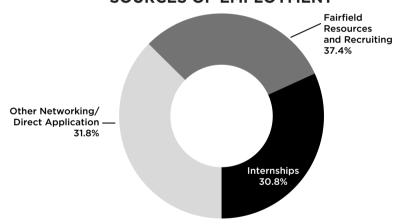
29.3%

of the Class gained admission into graduate school.

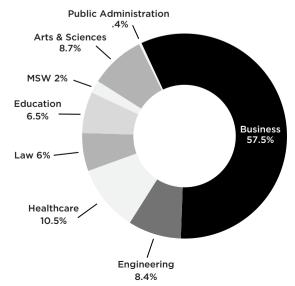
BREAKDOWN OF POST-GRADUATION ACTIVITY



SOURCES OF EMPLOYMENT



GRADUATES PURSUING ADVANCED DEGREES



FIRST DESTINATION REPORT

AVERAGE SALARY BY INDUSTRY

\$81,531				Accounting	
\$48,332		Arts Media			
\$53,408	Comn	nunication/Marketin	g		
\$74,610		Consulting			
\$65,687	Consumer Products				
\$36,833	Educ	cation			
\$74,685	Engineering				
\$76,672	Financial Services				
\$60,666		Gov	ernment		
\$59,199		Healthcare			
\$64,999		М	anufacturing		
\$77,909				Nursing	
\$65,969	Science/BioTech/Technology				
\$59,061			Other		
\$73,163	CLASS AVERAGE				
0	20,000	40,000	60,000	80,000	



EMPLOYMENT BY INDUSTRY

